

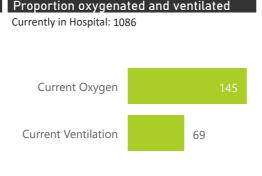
This report presents data collected using clinical information from admitted patients of selected hospitals, to better understand COVID-19. Not all hospitals currently participate and new facilities continue to enroll. The data below refer to admitted patients with laboratory-confirmed COVID-19.

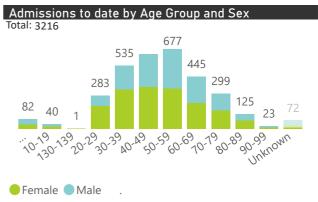


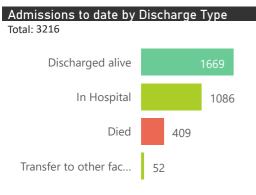


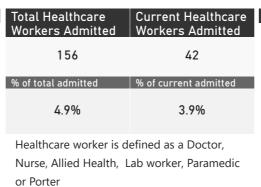
The number of reported admissions may change day-to-day as new facilities enrol in this sentinel surveillance.

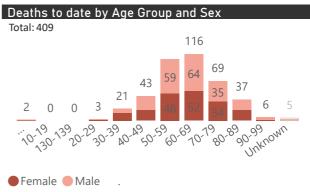
Current Ward Admissions Cascade Currently in Hospital:1086 General Ward 805 High care 100 Intensive Care Unit 146 Isolation Ward 35











		To Dat	e	Current			
Province	Facilities Reporting	Admissions to date	Died to date	Discharged to date	Currently Admitted	Currently in ICU	Currently Ventilated
Western Cape	66	2096	285	1048	743	89	52
Eastern Cape	15	322	54	133	117	24	8
KwaZulu-Natal	35	306	39	182	80	16	5
Gauteng	58	340	20	208	107	14	3
Limpopo	5	10	2	6	2	1	1
Mpumalanga	3	7	0	4	3	1	0
North West	9	54	1	33	20	1	0
Free State	9	67	6	45	13	0	0
Northern Cape	5	14	2	10	1	0	0
Total	205	3216	409	1669	1086	146	69

Public Sector	Facilities Reporting	Admissions to date	Died to date	Discharged to date	Currently Admitted	Currently in ICU	Currently Ventilated
Private	150	1540	162	811	550	119	50
Public	55	1676	247	858	536	27	19
Total	205	3216	409	1669	1086	146	69

Source: NICD DATCOV19 Platform

Contact: DATCOV19@nicd.ac.za or Dr Waasila Jassat 082 927 4138

Hospital Coverage: 100% Private Hospitals (of 432)

15% Public Hospitals (of 359)

A patient is considered severe if they have developed ARDS, are in ICU or are ventilated