National COVID-19 daily report



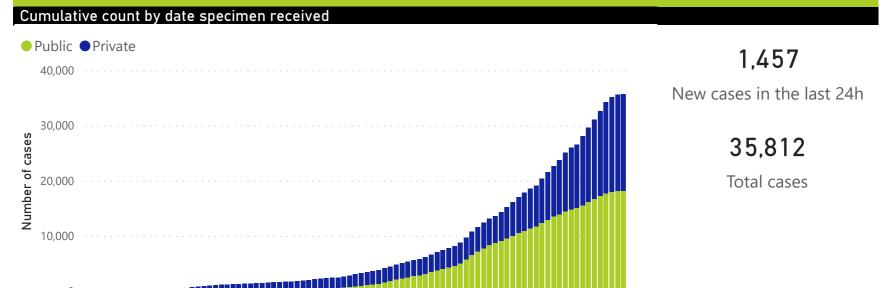
This report collates laboratory data from the public- and private-sectors. Laboratory test data have been de-duplicated to the level of individual persons. These are provisional data and may be updated with further data cleaning.



02 June 2020

Mar 2020

Person-level case data

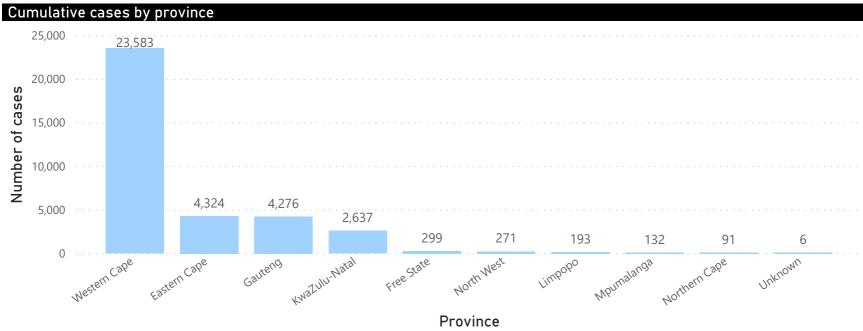


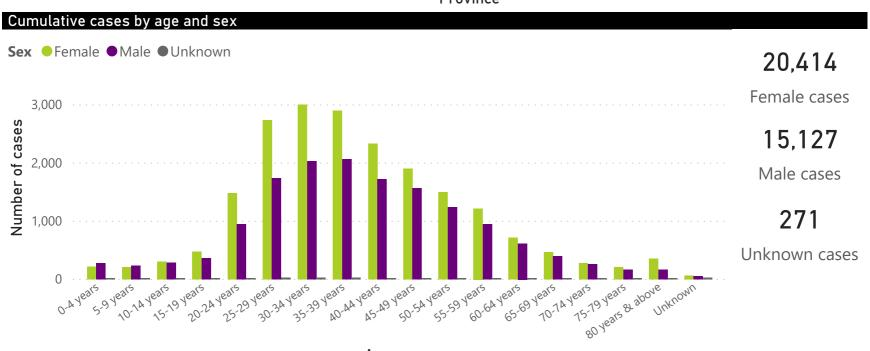
May 2020

Jun 2020

Apr 2020

Date specimen received





Age group

National COVID-19 daily report



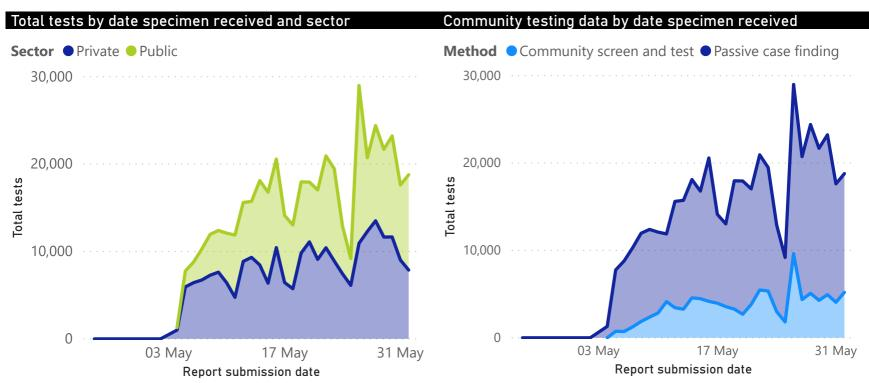
This report collates laboratory data from the public- and private-sectors. Laboratory test data have been de-duplicated to the level of individual persons. These are Provisional data and may be updated with further data cleaning. Case-finding method as captured by the laboratory information system.



COVID-19 PCR testing data

All testing data					Testing data by case-finding method				
Sector	Total tests	% Total tests	New tests	% New tests	Case finding method	Total tests	% Total tests	New tests	•
Public	385,452	51%	10,910	58%	Passive case finding	579,086	76%	13,588	
Private	376,082	49%	7,882	42%	Community screen and test	182,448	24%	5,204	
Total	761,534	100%	18,792	100%	Total	761,534	100%	18,792	

^{*}Case-finding method as captured by the laboratory information system.



Comparison of daily cases and tests performed

Total tests and number of cases by date specimen received

