SOUTH AFRICA WEEK 41 2020

HIGHLIGHTS: WEEK 41

NATIONAL INSTITUTE FOR **COMMUNICABLE DISEASES**

- Numbers of respiratory hospitalisations show a slight increase.
- The proportion of respiratory or COVID-19 hospitalisations in all ages is decreasing but remains at the very high level among individuals aged 20-49 years.
- Percentage of general practitioner and emergency department visits coded as respiratory is also declining.
- Differences by province and age group should be interpreted with caution due to low numbers in some groups.



CONTENTS

Surveillance programme	2
description and comments	
Data from virologic surveillance	4
to aid interpretation	
• Influenza detections per week	
Respiratory syncytial virus	
(RSV detections per week	
• SARS-CoV-2 detections per	
week	
Number of consultations per	5
week	
Private consultation thresholds	6
by age group: All Ages	
<5 years	7
5-19 years	8
20-49 years	9
≥50 years	10
Private consultation thresholds	11
by province: Eastern Cape	
Gauteng	12
KwaZulu-Natal	13
Western Cape	14



WEEK **41** 2020

PROGRAMME DESCRIPTIONS

Inpatient data from a large national private hospital group and outpatient data from a general practitioner network linked to the same hospital group were received for the last week. Data were obtained from eight provinces (Eastern Cape, Free State, Gauteng, Limpopo, KwaZulu-Natal, Mpumalanga, North West, Western Cape). Sufficient numbers for province-level reporting were available for four of these (bold). Consultations and admissions were coded based on discharge diagnosis using the International Classification of Diseases and Related Health Problems, 10th revision (ICD-10). Data were analysed using the indicator: All respiratory and confirmed or suspected COVID-19 (J00-J99 & U07.1 & U07.2)/Total consultations. Data on the indicator Pneumonia and Influenza (J10-J18)/Total consultations are available on request but were not included in this report.

Data were categorised in the following age groups: All ages, <5 years, 5-19 years, 20-49 years, ≥50 years

Epidemic Threshold

Thresholds were calculated using the Moving Epidemic Method (MEM), a sequential analysis using the R Language, available from: http://CRAN.R-project.org/web/package=mem, designed to calculate the duration, start and end of the annual influenza epidemic. MEM uses the 40th, 90th and 97.5th percentiles established from historical data (2015-2019 for inpatients, 2016-2019 for outpatients) to calculate thresholds of activity, defined as follows:

- · Epidemic threshold: Median of weekly values for all baseline years
- · Low activity: Between epidemic threshold including 40th percentile
- Moderate activity: Between 40th and 90th percentile
- High activity: Between 90th and 97.5th percentile
- Very high activity: 97.5th percentile and above

Hospitalization data for recent weeks are adjusted for delayed reporting (diagnosis codes assigned on discharge delayed for prolonged hospitalisations). Adjustment accounts for the probability of being admitted, but not yet discharged at the time of data drawdown using the age- and syndrome-specific probability distribution of duration of admission obtained from all hospitalizations that occurred during 2015-2019 and applied to the most recent weeks in 2020.

www.nicd.ac.za TOLL-FREE NUMBER 0800 029 999

PAGE 2

WEEK **41** 2020

INTERPRETATION OF DATA PRESENTED IN THIS REPORT

Total admissions reduced from week 13 when lockdown was implemented and have remained below pre-lockdown levels.

Total respiratory admissions reduced from week 13 when lockdown was implemented and increased exceeding pre-lockdown levels in week 26 and continued to increase up to week 29 reaching approximately double the level before the lockdown. From week 30, the numbers started to decrease. The proportion of admissions coded as confirmed COVID-19 (out of suspected) increased from week 15, exceeding 60% from week 26, peaked at ~ 75% in week 30 and is coming down since then.

Total and respiratory outpatient (general practitioner) consultations reduced from week 13. Respiratory consultations recovered to levels slightly lower than those preceding the lockdown from week 26 and 28, with a gradual decrease since week 29. The proportion of general practitioner consultations coded as confirmed COVID-19 (out of suspected) increased from week 15, with a sharp increase from week 29 onwards, then reducing.

Total and respiratory emergency department consultations reduced from week 13. Respiratory consultations recovered to levels slightly lower than those preceding the lockdown from week 26. The proportion of emergency department consultations coded as confirmed COVID-19 (out of suspected) increased from week 15, exceeding 50% from week 25, now reducing.

Proportion of admissions respiratory or suspected COVID-19 overall remained below threshold until week 21, following which it increased rapidly reaching the very high threshold in week 25 onwards with a decrease from week 29. By age group, percent admissions respiratory or suspected COVID for 0-4 years, remained below the seasonal threshold. Among individuals aged 5-19 years, increased since week 18, reaching low levels of activity in week 26, then reducing. Among individuals 20-49 years and ≥50 years, percent respiratory admissions has continuously increased since week 13, reaching very high level from week 21, dropping since week 29 but increasing slightly in recent weeks among individuals aged 20-49 years.

Proportion of outpatient (general practitioner) consultations respiratory or suspected COVID-19 overall increased from week 11, peaking in week 13 then dropping well below the threshold, increased again crossing the seasonal threshold in week 25, peaked in week 30 and now below threshold. Among individuals aged 20-49 years and ≥50 years, percent outpatient visits (general practitioner) breached seasonal threshold in week 25, peaked in week 26, peaked in week 26, peaked in week 28 at moderate levels for individuals aged 20-49 years, now below threshold.

Proportion of emergency department consultations respiratory or suspected COVID-19 overall dropped from week 13 during the lockdown but then increased from week 23 reaching very high levels in week 28, now decreasing to below threshold. By age group, percent emergency department visits showed similar trends, briefly breached the seasonal threshold in age group 5-19 years and reaching very high levels in individuals aged 20-49 years and ≥50 years now decreasing.

Trends in proportion of admissions and outpatient consultations respiratory or COVID varied by province with proportion inpatients respiratory reaching very high levels in all provinces evaluated. All four provinces evaluated experienced a downward trend, from week 28 in Eastern Cape and from week 30 in Gauteng, KwaZulu-Natal and Western Cape Provinces.

www.nicd.ac.za TOLL-FREE NUMBER 0800 029 999

PAGE 3

WEEK 41 2020

Limitations

Thresholds are established based on the proportion of consultations which are respiratory. If numbers of nonrespiratory consultations drop substantially because of changes in health-seeking behaviour, this could lead to elevated respiratory proportions. Delays in coding of consultations may lead to changes in data from previous weeks.

Assessment

Total numbers of respiratory hospitalisations have been decreasing in the past weeks. The proportion of respiratory hospitalisations among 20-49 and ≥50 years has shown a downward trend the past weeks, suggesting a decrease in respiratory cases including COVID-19 cases. Changes in health-seeking behaviours and/or effects of lockdown-related reductions may also have contributed. A small increase in age 20-49 years this week should be monitored.

The percentage of emergency department visits and general practitioner visits coded as respiratory has decreased.

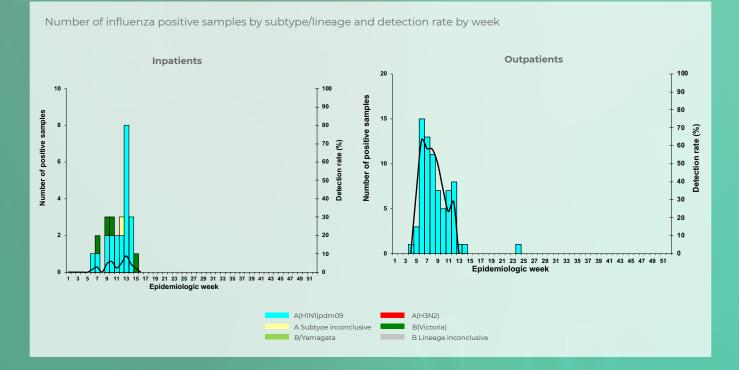
Differences by province and age group should be interpreted with caution due to low numbers in some groups.

www.nicd.ac.za TOLL-FREE NUMBER 0800 029 999

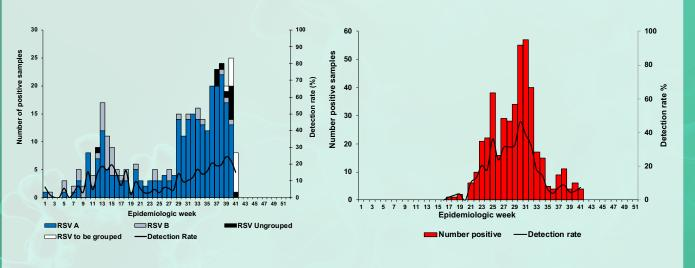
PAGE 4

WEEK **41** 2020

DATA FROM VIROLOGIC SURVEILLANCE PROGRAMMES TO AID IN INTERPRETATION OF CONSULTATION TRENDS



Number of respiratory syncytial virus positive by groups and subgroups per week (Inpatients) Number of samples tested and results for SARS-COV-2 per week (Inpatients)



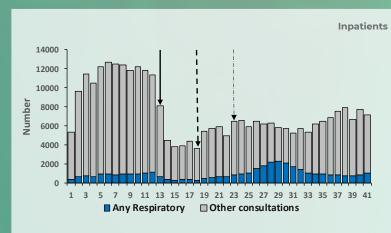
www.nicd.ac.za TOLL-FREE NUMBER 0800 029 999

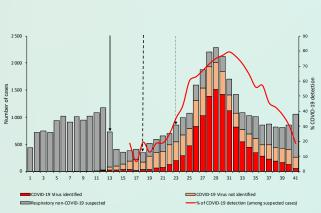
PAGE 5

WEEK **41** 2020

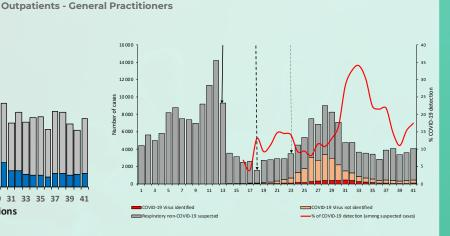
Number of consultations - all respiratory including confirmed or suspected COVID-19 and other consultations by week

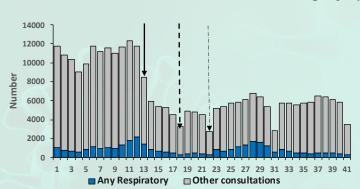
(FIRST ARROW INDICATES FIRST WEEK OF LEVEL 5 LOCKDOWN, 2ND ARROW FIRST WEEK OF LEVEL 4, THIRD ARROW FIRST WEEK OF LEVEL 3)



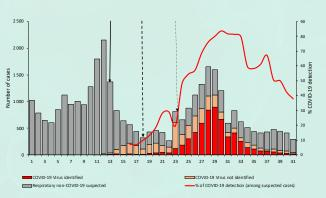


40000 35000 30000 25000 Number 20000 15000 10000 5000 0 5 7 9 11 13 15 17 19 21 23 25 27 29 31 33 35 37 39 41 1 3 □ Other consultations Any Respiratory





Emergency department

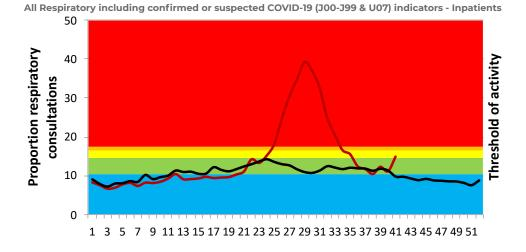


www.nicd.ac.za TOLL-FREE NUMBER 0800 029 999

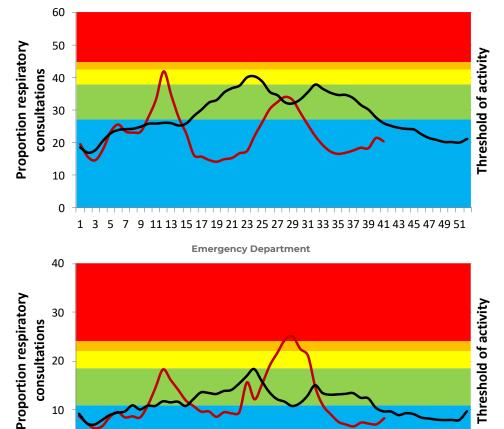
PAGE 6

WEEK **41** 2020

ALL AGES -



All Respiratory including confirmed or suspected COVID-19 (J00-J99 & U07) indicators - Outpatients **General Practitioners**



TOLL-FREE NUMBER 0800 029 999 www.nicd.ac.za

elow threshold

% All Respiratory

10

0

1 3 5

PAGE 7

Data are provisional as reported to date (Data for this report drawn on 12/10/2020). Number of consultations analysed by date of consultation/admission to hospital. Data are analysed by epidemiological week Monday to Sunday.

7 9 11 13 15 17 19 21 23 25 27 29 31 33 35 37 39 41 43 45 47 49 51

Moderate

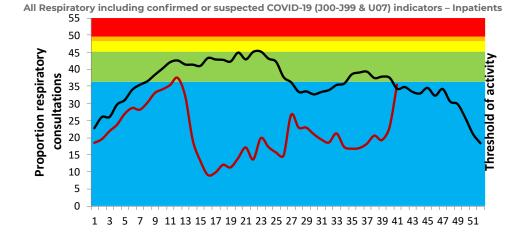
High

Mean % 2015- 2019 (Inpatients/Casualty) 2016-2019 (General Practitioner)

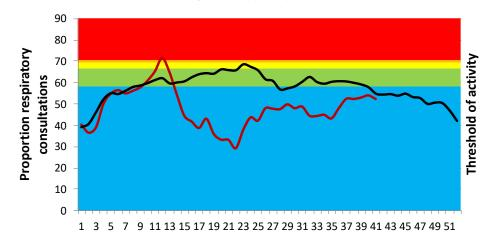
Very High

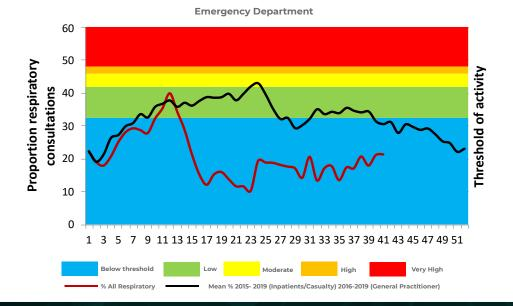
WEEK **41** 2020

0-4 YEARS OF AGE



All Respiratory including confirmed or suspected COVID-19 (J00-J99 & U07) indicators – Outpatients General Practitioners



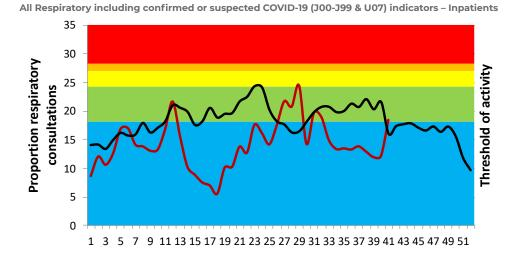


www.nicd.ac.za TOLL-FREE NUMBER 0800 029 999

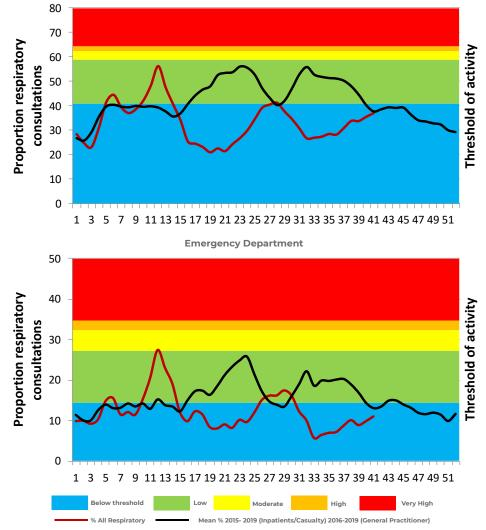
PAGE 8

WEEK **41** 2020

5-19 YEARS OF AGE



All Respiratory including confirmed or suspected COVID-19 (J00-J99 & U07) indicators – Outpatients General Practitioners



www.nicd.ac.za TOLL-FREE NUMBER 0800 029 999

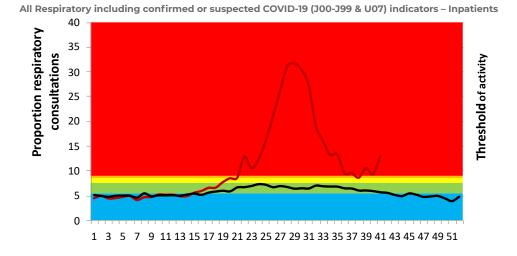
PAGE 9

Data are provisional as reported to date (Data for this report drawn on 12/10/2020). Number of consultations analysed by date of consultation/admission to hospital. Data are analysed by epidemiological week Monday to Sunday.

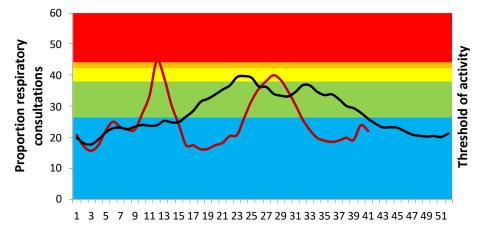
C

WEEK **41** 2020

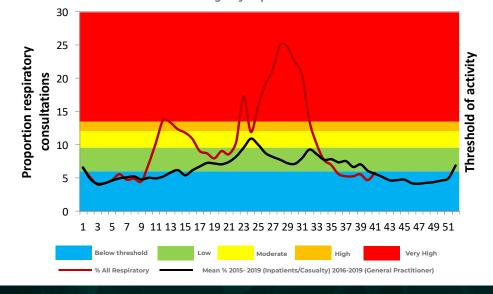
20-49 YEARS OF AGE



All Respiratory including confirmed or suspected COVID-19 (J00-J99 & U07) indicators – Outpatients General Practitioners



Emergency Department



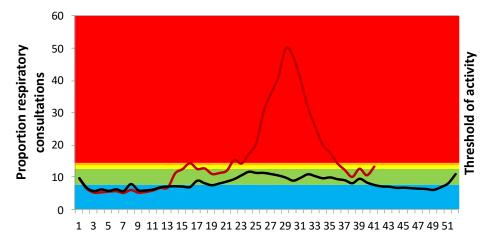
www.nicd.ac.za TOLL-FREE NUMBER 0800 029 999

PAGE 10

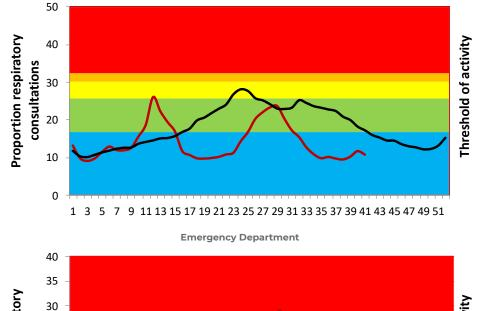
WEEK **41** 2020

≥50 YEARS OF AGE

All Respiratory including confirmed or suspected COVID-19 (J00-J99 & U07) indicators - Inpatients



All Respiratory including confirmed or suspected COVID-19 (J00-J99 & U07) indicators – Outpatients General Practitioners



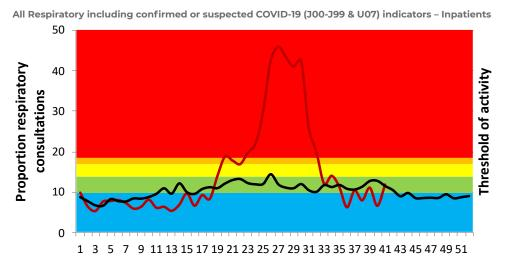
Proportion respiratory Threshold of activity 30 consultations 25 20 15 10 5 0 1 3 5 7 9 11 13 15 17 19 21 23 25 27 29 31 33 35 37 39 41 43 45 47 49 51 Moderate Very High elow threshold High % All Respiratory Mean % 2015- 2019 (Inpatients/Casualty) 2016-2019 (General Practitioner)

www.nicd.ac.za TOLL-FREE NUMBER 0800 029 999

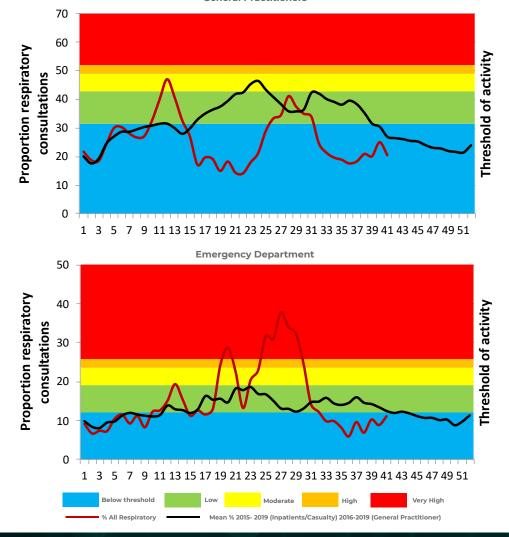
PAGE 11

WEEK **41** 2020

EASTERN CAPE PROVINCE



All Respiratory including confirmed or suspected COVID-19 (J00-J99 & U07) indicators – Outpatients General Practitioners



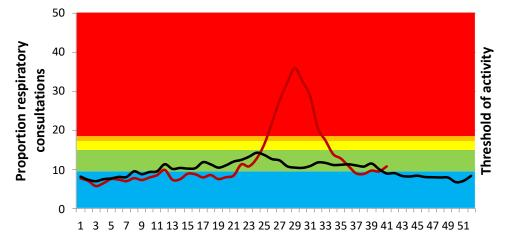
www.nicd.ac.za TOLL-FREE NUMBER 0800 029 999

PAGE 12

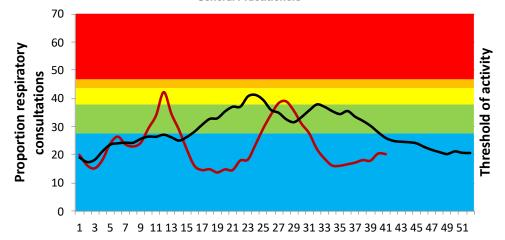
WEEK **41** 2020

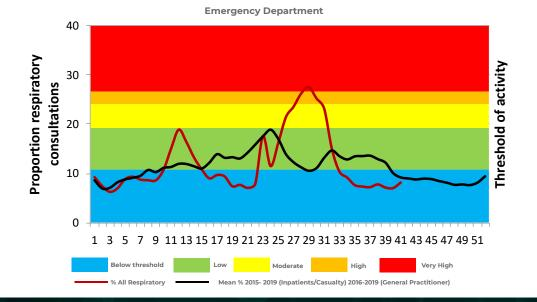
GAUTENG





All Respiratory including confirmed or suspected COVID-19 (J00-J99 & U07) indicators – Outpatients General Practitioners





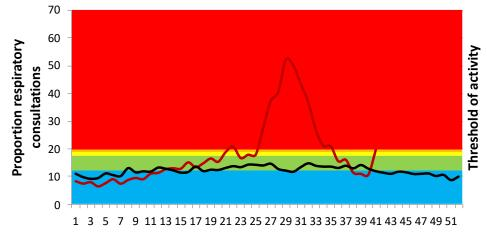
www.nicd.ac.za TOLL-FREE NUMBER 0800 029 999

PAGE **13**

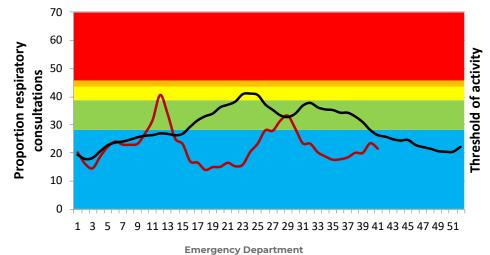
WEEK **41** 2020

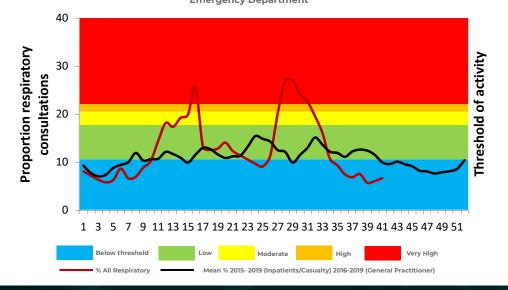
KWAZULU-NATAL





All Respiratory including confirmed or suspected COVID-19 (J00-J99 & U07) indicators – Outpatients General Practitioners





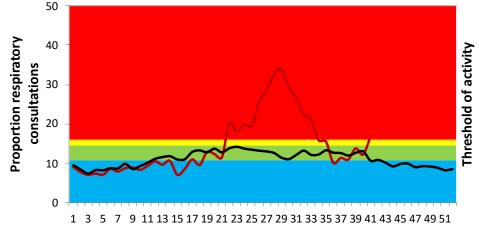
www.nicd.ac.za TOLL-FREE NUMBER 0800 029 999

PAGE **14**

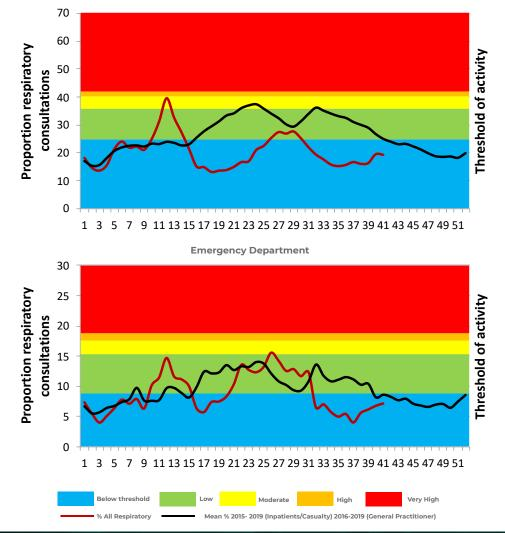
WEEK **41** 2020

WESTERN CAPE PROVINCE





All Respiratory including confirmed or suspected COVID-19 (J00-J99 & U07) indicators – Outpatients General Practitioners



www.nicd.ac.za TOLL-FREE NUMBER 0800 029 999

PAGE **15**